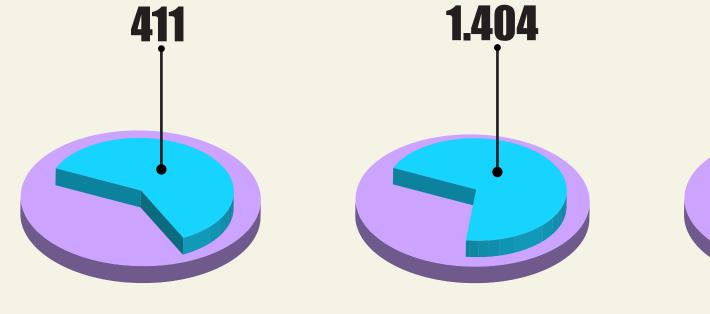
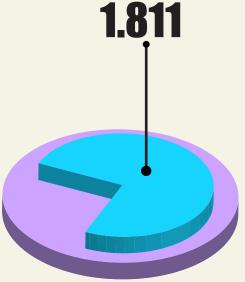






## TOTAL NUMBER OF ABSTRACT AND CONCRETE \_\_\_\_\_ Table 1 -**REVIEW APPLICATIONS AND ADJUDICATED APPLICATIONS BETWEEN 2012-2023**









**ADJUDICATED APPLICATIONS\*** 

<sup>\*</sup> Applications pending from the previous years are also included in the total sum.



## NUMBER OF ABSTRACT AND CONCRETE REVIEW ——— Table 2 — APPLICATIONS RECEIVED PER YEAR







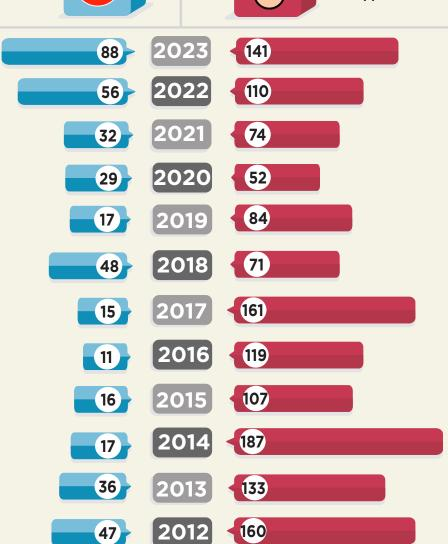
**TOTAL: 1.815** 

Number of Adjudicated Abstract Review Applications Per Year

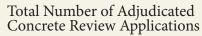


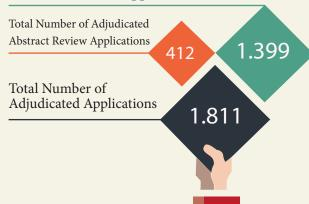


Number of Adjudicated Concrete Review Applications Per Year



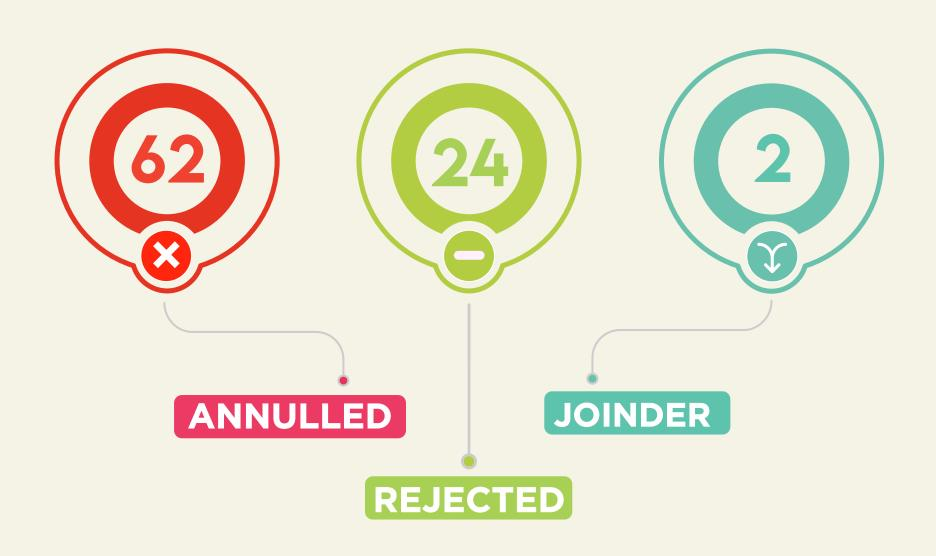








## DECISIONS IN ABSTRACT REVIEW \_\_\_\_\_ Table 4 -**CASES IN 2023**





## DECISIONS IN CONCRETE REVIEW \_\_\_\_\_\_ Table 5 -**CASES IN 2023**

